Year 11 Languages Revision Technique Thursday 16th November 2023



MFL Department Arden Academy



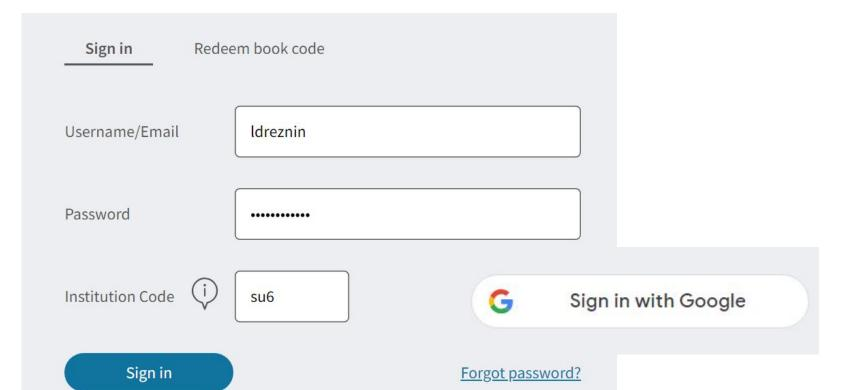
Aims of the session



- Walk attendees through the technique for each of the skills assessed at GCSE
- Demonstrate how to apply this technique to exercises on our online platforms Kerboodle and This is School
- Address any concerns or questions from attendees

Kerboodle





Kerboodle



AQA GCSE French

AQA GCSE French (9-1) French

AQA GCSE

AQA GCSE German (9-1) German

AQA GCSE

Spanish

(9-1)

AQA GCSE Spanish (9-1) Spanish

(9-1)



German (9-1)





Resources



Assessment



AQA GCSE German Foundation Student Book

TEACHER < STUDENT V



AQA GCSE German Higher Student Book

TEACHER < STUDENT V

LISTENING - How to make the most of preparation before doing a question



USE YOUR PREPARATION TIME WELL!



Highlight the topic of the question (given in bold at the top of each page). This tells you which content will be assessed in each question.

Note the context of the question e.g. radio programme, conversation. This will give you a good indication of how many voices there are, how the voices will sound and language you expect to hear.

Note whether you will hear each question separately, OR whether there will be both parts of the question together. This is indicated by:

Answer both parts of the question in English.

Make a quick list of typical words that you often hear in the target language which link to positive and to negative ideas, of false friends AND reminders of skills e.g. infer what you hear, association

Flick through the whole paper to get an overview of all question types and topics. You will not have time to annotate all the questions with key ideas, word association etc. so <u>PRIORITISE</u> the most challenging question types. This will be different for each pupil, but generally apply to written answers.

Listening strategies with



Listen to Maria describing the first day of her holiday. Choose the five correct statements.

- She went to Italy last year.
- 2 She got up early on the first day.
- 3 The water in the pool was warm.
- 4 She enjoyed breakfast.
- 5 She played football on the beach with her brother.
- 6 She had a salad for lunch.
- 7 She sunbathed in the afternoon.
- 8 They didn't enjoy the evening meal.
- 9 In the evening they went dancing.

8.2G Student Book Transcript: Activity 3a AUDIO TRANSCRIPT DOC

The audio transcript for 8.2G, activity 3a: activities on the first day of the holiday

Resources

Get the transcript up from the Resources folder

Listen to the file on Kerboodle and read the transcript simultaneously

Underline words you recognise.

Play the sound file, pause after a sentence, repeat the pronunciation. Resume and repeat.

Listening strategies with



Plage ou montagnes? Pourquoi?



Views 326

Jigsaw

Video vocab

Gap-fill

Comprehension

Transcript

Play the video and read transcript. Use exercises.

Use snail to slow speed.

READING - How to break down a reading passage before attempting the questions



MAKE THE TEXT JUMP OFF THE PAGE & STAND OUT!

Before you look or even attempt the questions themselves, you <u>must</u> spend time interacting with the text and <u>extracting</u> as much information as possible.

These steps will help you answer the question - quaranteed!



Highlight the topic of the question (given in bold at the top of each page). This tells you which content will be assessed in each question.

Note the context of the question e.g. poem, literary extract, blog post. This will help you navigate the formatting of the text.

Read the whole text through once and highlight words that you recognise and/or words that link back to the question context/topic area.

Read through a second time and write notes in the margin in English/native language about what you understand.

Once you have got to grips with the text narrative and broken it down, tackle the question itself.

Reading strategies with



Vienna Ring Tram



Sehen Sie Wiens herrliche Sehenswürdigkeiten wie Staatsoper, Hofburg, Parlament, Rathaus und vieles mehr.

Wiens schönste Straße, die Ringstraße rund um die Altstadt, können Sie bequem von der Vienna Ring Tram aus kennenlernen – und zwar ganzjährig.

In den Wagons informieren LCD-Bildschirme über die Highlights entlang der Fahrstrecke, dazu gibt es Infos in mehreren Sprachen über Kopfhörer.

Ringrunde-Tickets

1 komplette Fahrt um den Ring, ohne Ausstiegsmöglichkeit, Dauer 25 Minuten

Abfahrt täglich 10-17.30 Uhr zu jeder halben und vollen Stunde

Tipp: Die Vienna Ring Tram ist die einzige Straßenbahnlinie, die eine Runde um die Ringstraße ohne Umsteigen macht. Apply the strategy to every text. Encourage annotations and thinking about the text itself BEFORE looking at the questions.

Use the toolkit on Kerboodle to add

electronic annotations.

- 6 The tram operates all year.
- 7 Headphones for the commentary cost extra.
- 8 You can get off the tram at any stop.
- 9 This tram is more expensive than other trams.
- You can go all the way around the 'ring' on this line without changing.



Undo

→ Redo

Cursor















Reading strategies with

this is school



Jigsaw

Video vocab

Gap-fill

Comprehension

Transcript

Complete the comprehension and gap fill exercises.

Plage ou montagnes ? Pourquoi ?



ID 13395 W 97



STEP 1: Read STEP 2: Scribble in the through the source margin key words that you text at least twice recognise and meaning in English. through.

STEP 3: Underline the verbs and identify the tenses.

e associated with the verbs? Identify.

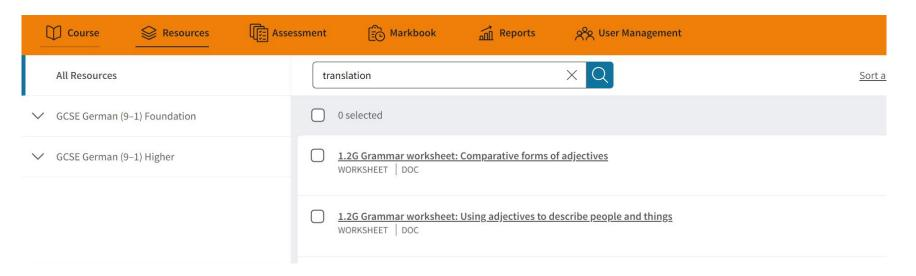
STEP 5: Categorise the detail e.g. time phrases, manner, place, nouns. Don't forget to dissect longer words to interpret meaning!

STEP 6: Translate what you have identified into English in a paragraph/separate lines.

FINAL STEP: What do you have left over? Interpret from the context and translate.

Translation strategies with





Go to 'Resources' on Kerboodle textbook homepage and type in Translation.

All worksheets related to translation will come up. Write each translation out by hand, following step by step process.

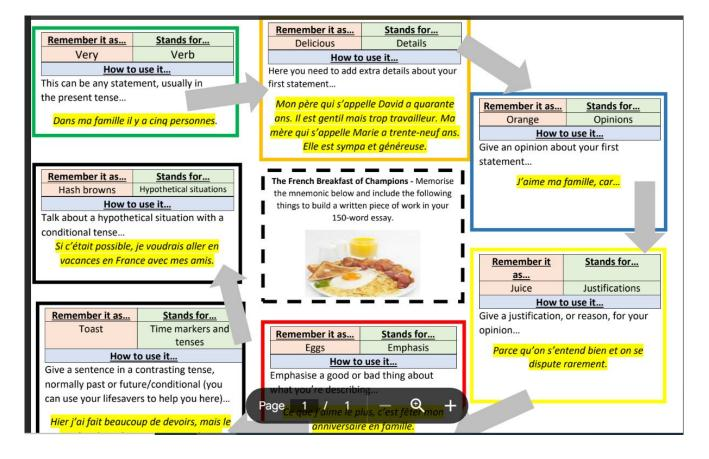
Translation strategies with this is school

VOCAB

NUTTY GAMES

Practise the language at word level. Vocab linked to AQA vocabulary lists.

Ensure vocabulary is practised in context - recognise, pronounce and use the word!



I went to the cinema yesterday with my friends in town. I thought it was super. The film was great.

Verb

Detail

Opinion

Justification

Emphasise

Tenses

Hypothesise

Test and revise: Units 7 and 8	138
Reading and listening	138
Writing and translation	140
Speaking	142

Lifesaver phrases - essential verbs in past, present and future

Exercise books - consolidate their assessments! Look at enforced errors and target!

Keep it variety filled!

Other brilliant resources







Quizlet





Final questions and thanks



